

## INTAKE MEETING REVIEW

### **Attendees:** Alex Emmott (FSD), Assistant Paula, Assistant Deanna

#### **Requirements:**

- To have new look/artwork within the serving area. ۲
- Keep all existing tile ۲
- Accent pendant lighting recommendations welcome. ۲
- Main graphics theme to focus on motivation. ٠
- Lightly use school colors as an accent theme in the artwork. ۲
- Provide bulletin boards/menu boards. ۲
- Incorporate new serving line ٠

### **Overall Objective:**

Update the serving area with a new artwork style and opportunities to promote healthy choices and motivation.

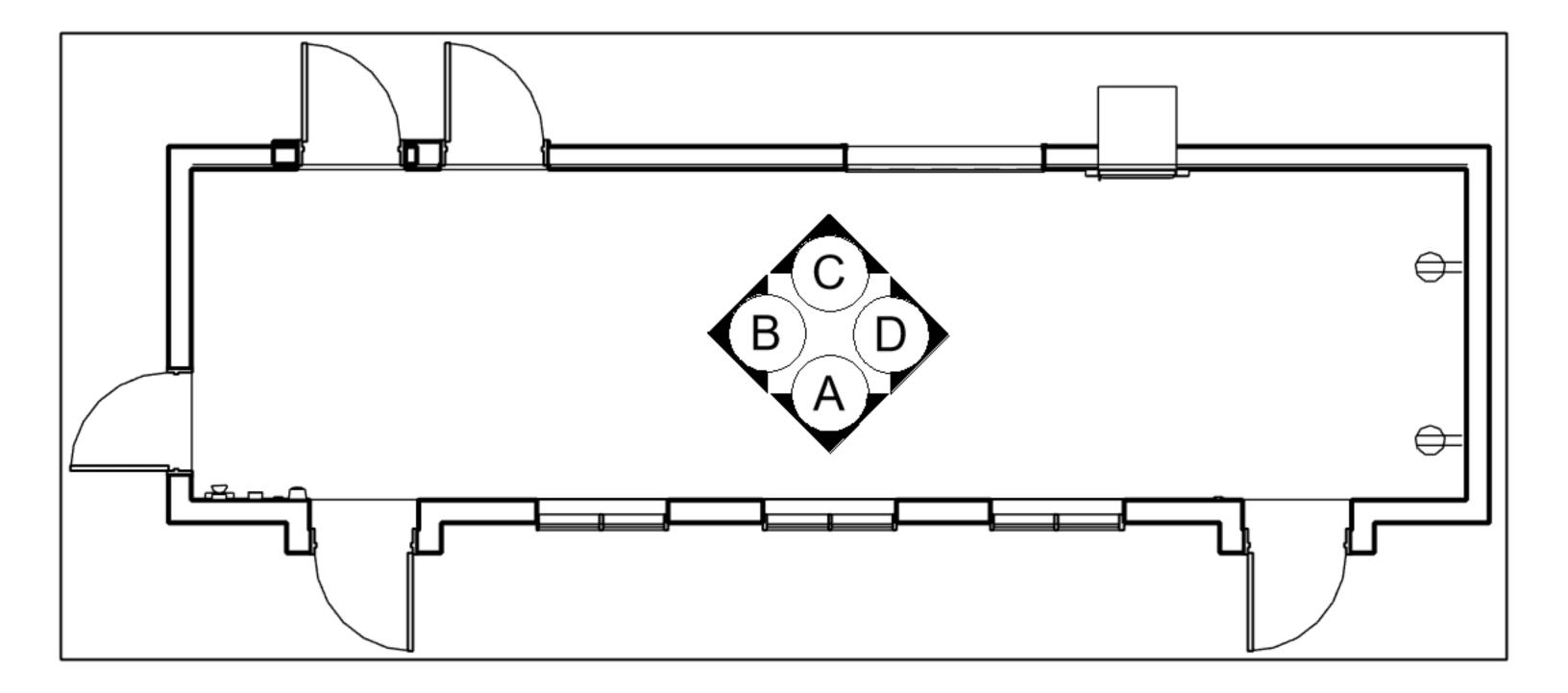


\*images for visual reference only, actual appearance may vary. \*\*Surface finishes and upholsteries are digital representations only and may not match actual samples due to screen calibration or color print/scan anomalies.





#### **ELEVATION PLAN**



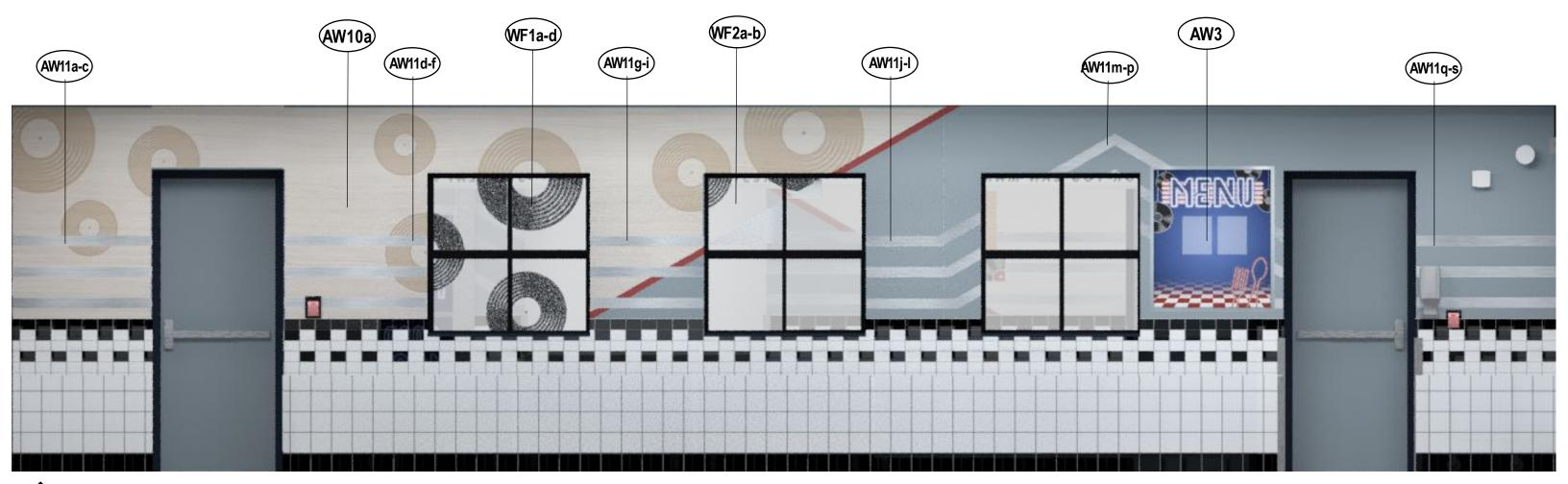
PEDesign

\*images for visual reference only, actual appearance may vary. \*\*Surface finishes and upholsteries are digital representations only and may not match actual samples due to screen calibration or color print/scan anomalies.









#### INTERIOR ELEVATION A

A

MDUSD - DIABLO VIEW MIDDLE SCHOOL

NOTE: School is responsible to remove unwanted wall-hung items and patch walls prior to painting.

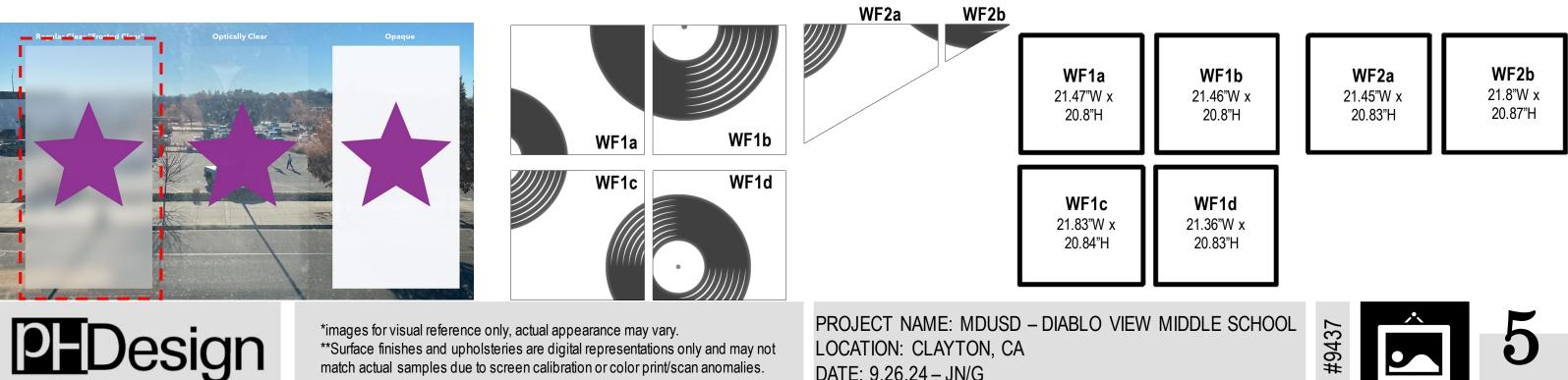


\*images for visual reference only, actual appearance may vary. \*\*Surface finishes and upholsteries are digital representations only and may not match actual samples due to screen calibration or color print/scan anomalies.

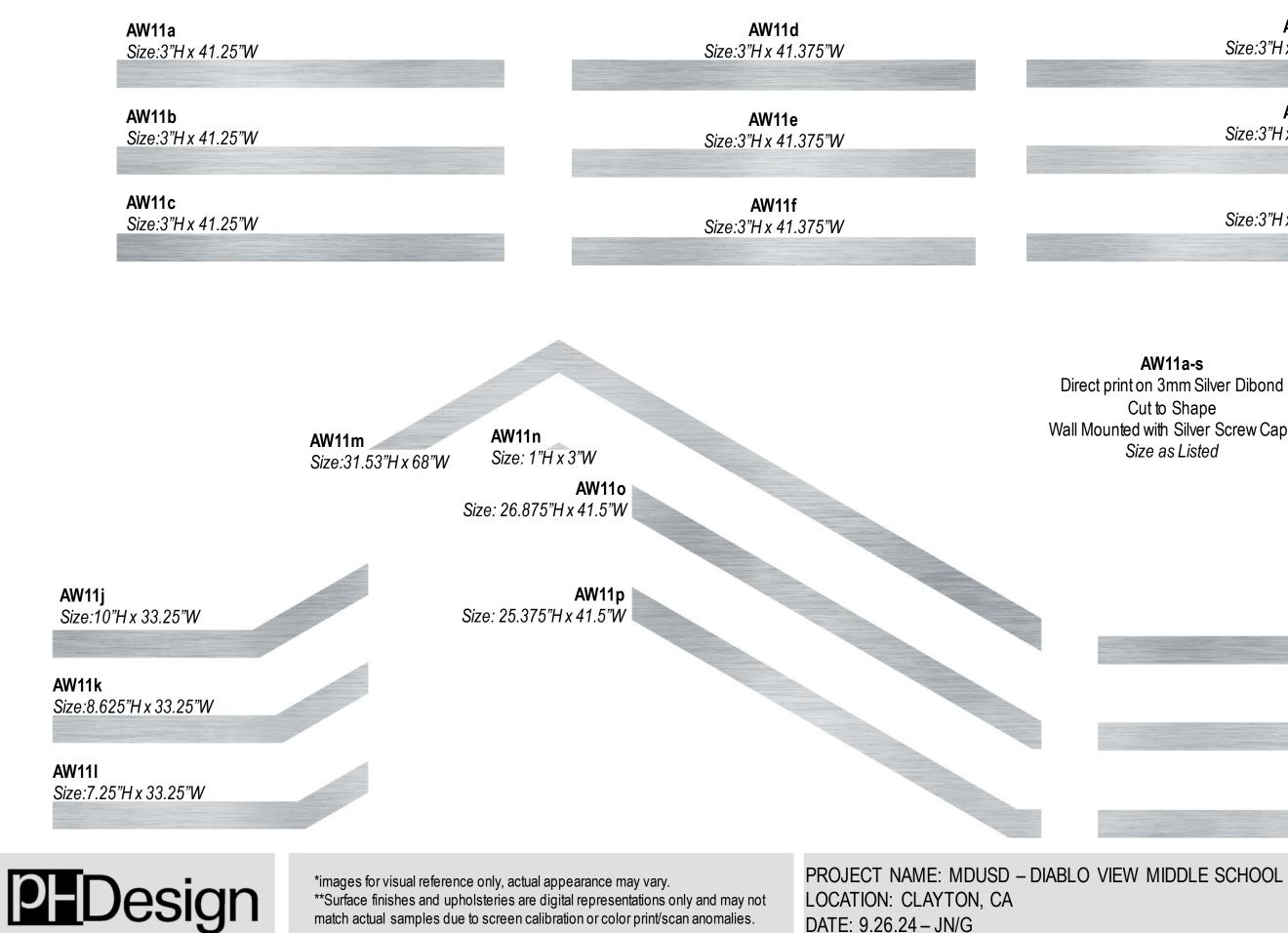




75% Opacity Spot White Ink Pane Sizes Shown in Drawing Below



DATE: 9.26.24 – JN/G



AW11g Size:3"H x 33"Ŵ

AW11h Size:3"H x 33"W

AW11i Size:3"H x 33"W

AW11a-s

Cut to Shape Wall Mounted with Silver Screw Caps Size as Listed

> AW11q Size: 3"H x 41.375"W

> AW11r Size: 3"H x 41.375"W

> AW11s Size: 3"H x 41.375"W







# PHDesign

\*images for visual reference only, actual appearance may vary. \*\*Surface finishes and upholsteries are digital representations only and may not match actual samples due to screen calibration or color print/scan anomalies.





Suggested outlet placement for DE1



MDUSD - DIABLO VIEW MIDDLE SCHOOL

NOTE: School is responsible to remove unwanted wall-hung items and patch walls prior to painting.

AW10b Direct print on 3M 480c Roughwall Cut to Shape Applied to wall w/ High Heat Overall Size: 110.25"Wx 61.25"H



**DE1 - NEON** Custom Neon Sign Type: CAPS Light Color: RGB Changing Color Material: Clear Acrylic Cut to shape Overall Size: 60"W x 12.92"H



\*images for visual reference only, actual appearance may vary. \*\*Surface finishes and upholsteries are digital representations only and may not match actual samples due to screen calibration or color print/scan anomalies.











\*images for visual reference only, actual appearance may vary. \*\*Surface finishes and upholsteries are digital representations only and may not match actual samples due to screen calibration or color print/scan anomalies.

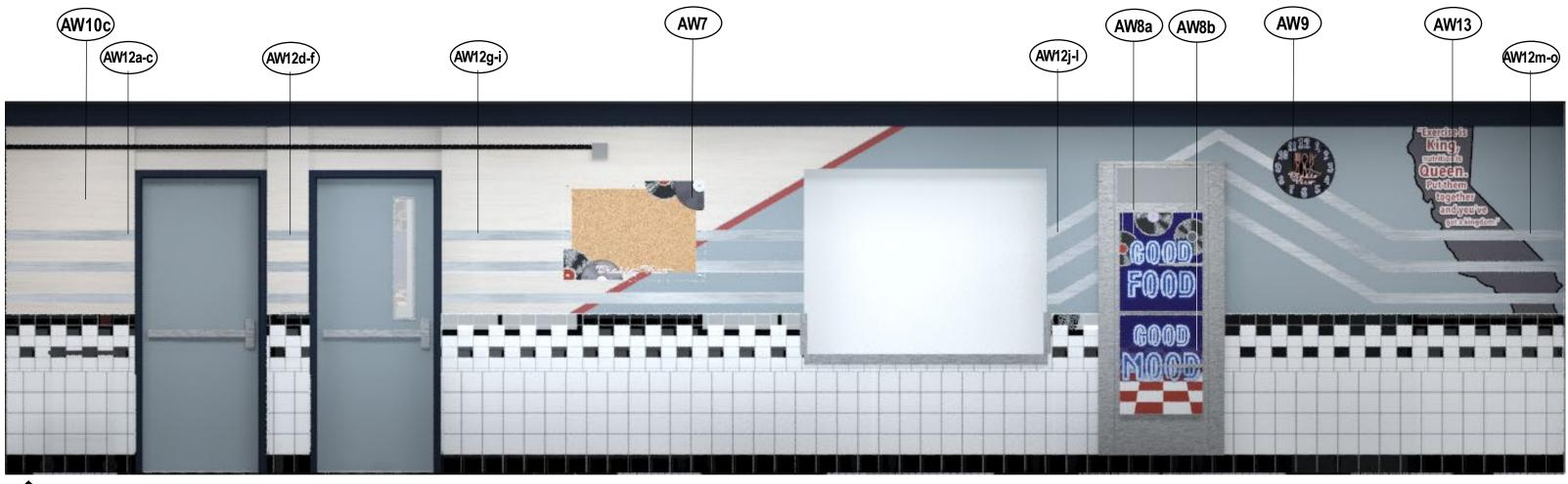
PROJECT NAME: MDUSD – DIABLO VIEW MIDDLE SCHOOL LOCATION: CLAYTON, CA DATE: 9.26.24 – JN/G

BEFORE









INTERIOR ELEVATION C

C

MDUSD - DIABLO VIEW MIDDLE SCHOOL

NOTE: School is responsible to remove unwanted wall-hung items and patch walls prior to painting.



\*images for visual reference only, actual appearance may vary. \*\*Surface finishes and upholsteries are digital representations only and may not match actual samples due to screen calibration or color print/scan anomalies.



AW10c Direct print on 3M 480c Roughwall Cut to Shape Applied to wall w/ High Heat Overall Size: 254.75"W x 53.675"H



#### AW7

Top Layer: Second Surface Print on 6mm Clear Acrylic Wall Mounted with 1" Silver Standoffs Bottom Layer: Corkboard Wall mounted w/ 6mm Black PVC Overall Size: 42"W x 30"H

# AW8b

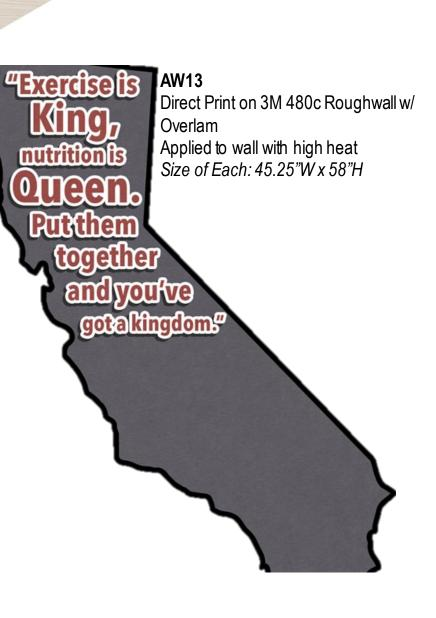
AW8a



AW8a-b Overlam

PROJECT NAME: MDUSD – DIABLO VIEW MIDDLE SCHOOL LOCATION: CLAYTON, CA DATE: 9.26.24 – JN/G

#### \*images for visual reference only, actual appearance may vary. **PH**Design \*\*Surface finishes and upholsteries are digital representations only and may not match actual samples due to screen calibration or color print/scan anomalies.

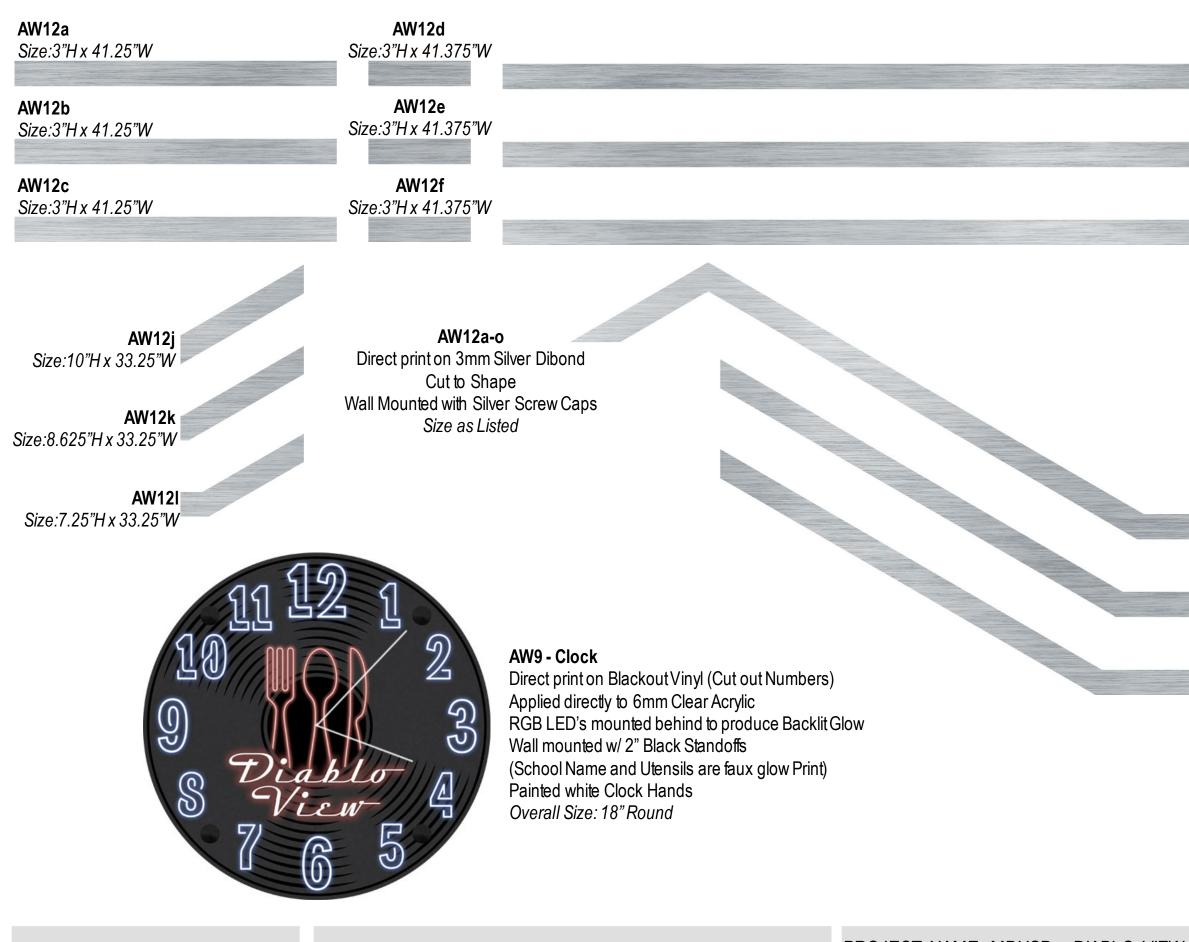


Direct Print on 3M 480c Roughwall w/

Applied to doors with high heat Size of Each: 24"W x 28.5"H

NOTE: Due to high use of doors & traffic causing nicks, scratches, tears, etc. AW5 will not be covered under warranty.





PEDesign

\*images for visual reference only, actual appearance may vary. \*\*Surface finishes and upholsteries are digital representations only and may not match actual samples due to screen calibration or color print/scan anomalies. PROJECT NAME: MDUSD – DIABLO VIEW MIDDLE SCHOOL LOCATION: CLAYTON, CA DATE: 9.26.24 – JN/G

**AW12g** Size:3"H x 33"W

**AW12h** Size:3"H x 33"W

**AW12i** Size:3"H x 33"W

> **AW12m** Size:31.53"H x 68"W

> > **AW12n** Size: 1"H x 3"W

**AW12o** Size: 26.875"H x 41.5"W

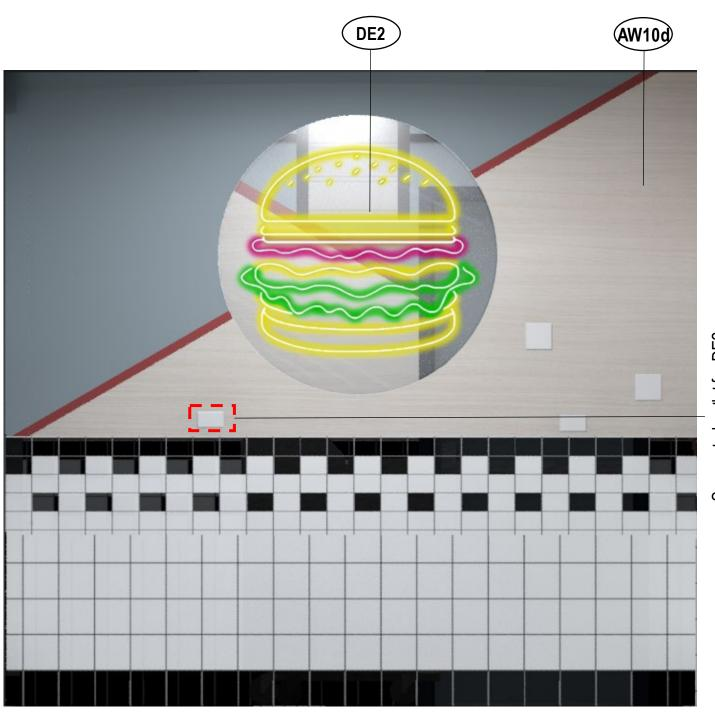




# **P-**Design


\*images for visual reference only, actual appearance may vary. \*\*Surface finishes and upholsteries are digital representations only and may not match actual samples due to screen calibration or color print/scan anomalies.





NOTE: School is responsible to remove unwanted wall-hung items and patch walls prior to painting.

Suggested outlet for DE2



# **PH**Design

INTERIOR ELEVATION D

MDUSD - DIABLO VIEW MIDDLE SCHOOL

\*images for visual reference only, actual appearance may vary. \*\*Surface finishes and upholsteries are digital representations only and may not match actual samples due to screen calibration or color print/scan anomalies. PROJECT NAME: MDUSD – DIABLO VIEW MIDDLE SCHOOL LOCATION: CLAYTON, CA DATE: 9.26.24 – JN/G

Direct print on 3M 480c Roughwall

AW10d

Cut to Shape

Applied to wall w/ High Heat Overall Size: 112"W x 61.25"H



Custom Neon Mirror Lights Color: Cold White, Pink, Green, & Yellow Neon Strip Color w/ light off: White, Pink, Green, & Yellow Backing Shape: Cut to Circle Backing Color: Mirror *Overall Size: 50" Round* 







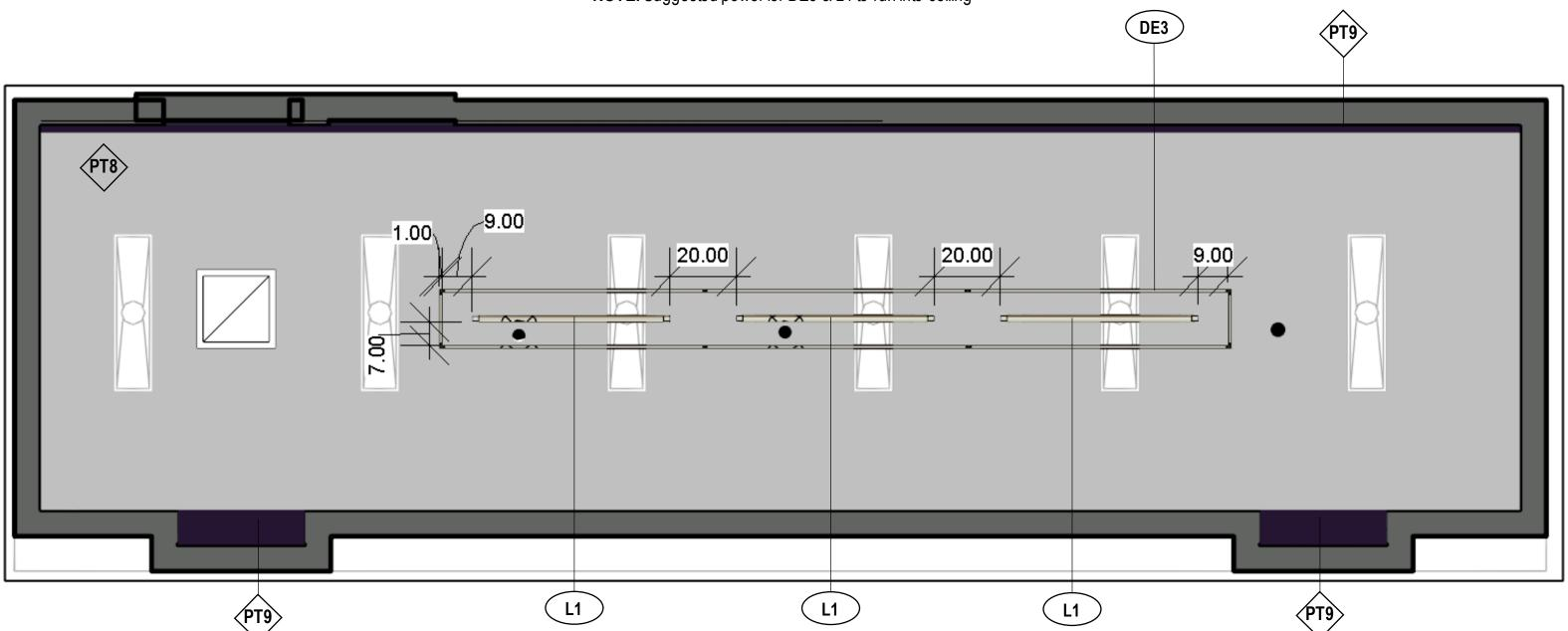


\*images for visual reference only, actual appearance may vary. \*\*Surface finishes and upholsteries are digital representations only and may not match actual samples due to screen calibration or color print/scan anomalies.



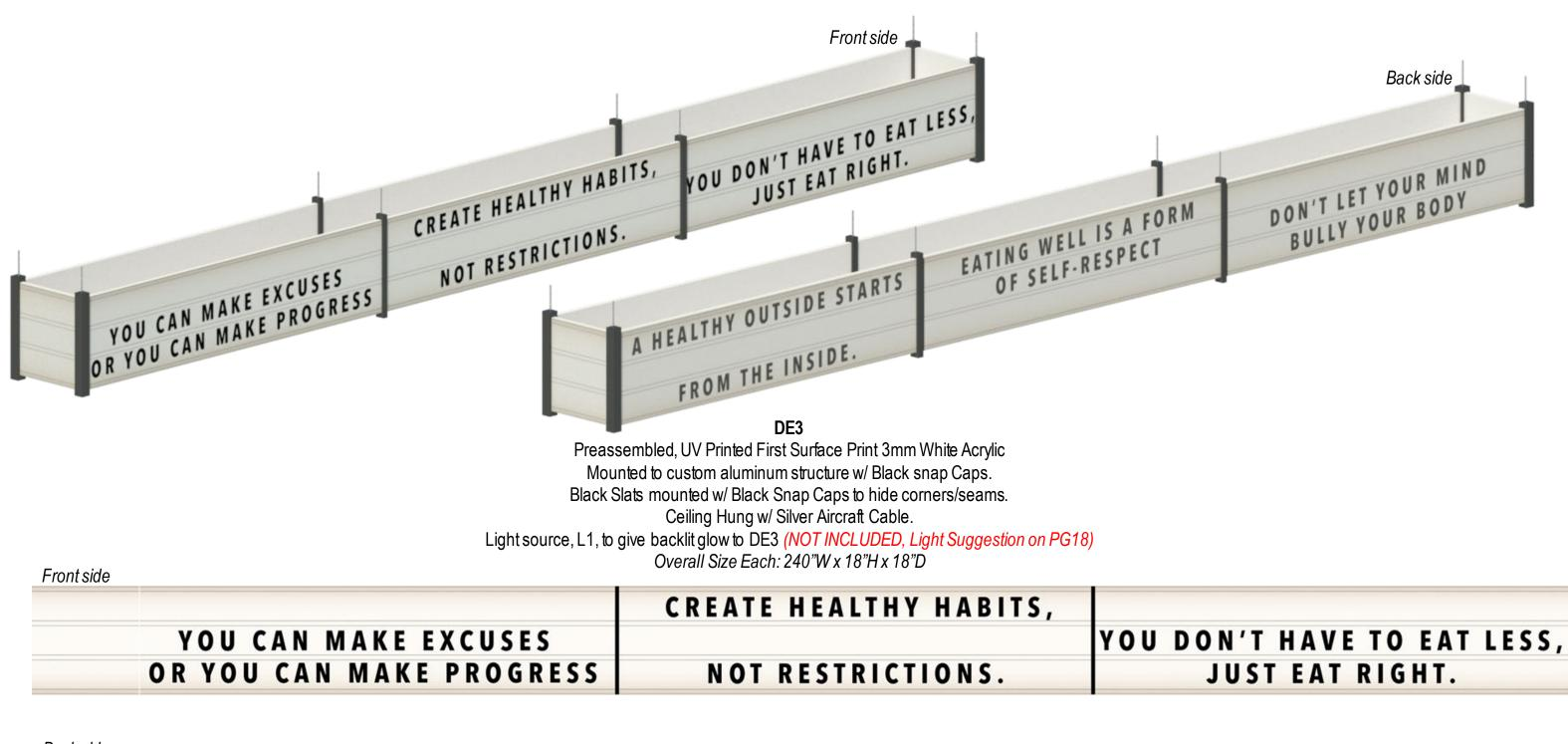
#### **REFLECTED CEILING PLAN**

NOTE: Suggested power for DE3 & L1 to run into ceiling





\*images for visual reference only, actual appearance may vary. \*\*Surface finishes and upholsteries are digital representations only and may not match actual samples due to screen calibration or color print/scan anomalies.



Ba	~~	010	2
Da	1 ° K	<u> </u>	~
Du		oiu	v

A HEALTHY OUTSIDE STARTS	EATING WELL IS A FORM	
	OF SELF-RESPECT	DC
FROM THE INSIDE.		



\*images for visual reference only, actual appearance may vary. \*\*Surface finishes and upholsteries are digital representations only and may not match actual samples due to screen calibration or color print/scan anomalies.

PROJECT NAME: MDUSD – DIABLO VIEW MIDDLE SCHOOL LOCATION: CLAYTON, CA DATE: 9.26.24 – JN/G

## **ON'T LET YOUR MIND BULLY YOUR BODY**



#### LIGHTING RECOMMENDATIONS

#### \*Recommendation only. To be purchased and installed by school.\*



#### Large:

- Overall: 60 in W x 1.5 in D x 2 in H
- Shade: 56 in W x 1.5 in D x 1.5 in H
- Hang Height: 4.5-76.5 in
- Canopy: 5 in Dia x 2 in H

#### Cord Length: 72 in

- Lamp Type:
- LED

#### Large:

 1 x 29W 120-277V 2400 Lumens, 90CRI, 3000K or 3500K Integrated LED lamp (included)

#### Listing:

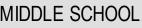
- cETL
- UL
- Damp Rated

#### Materials

Metal, optical acrylic.




\*images for visual reference only, actual appearance may vary. \*\*Surface finishes and upholsteries are digital representations only and may not match actual samples due to screen calibration or color print/scan anomalies.





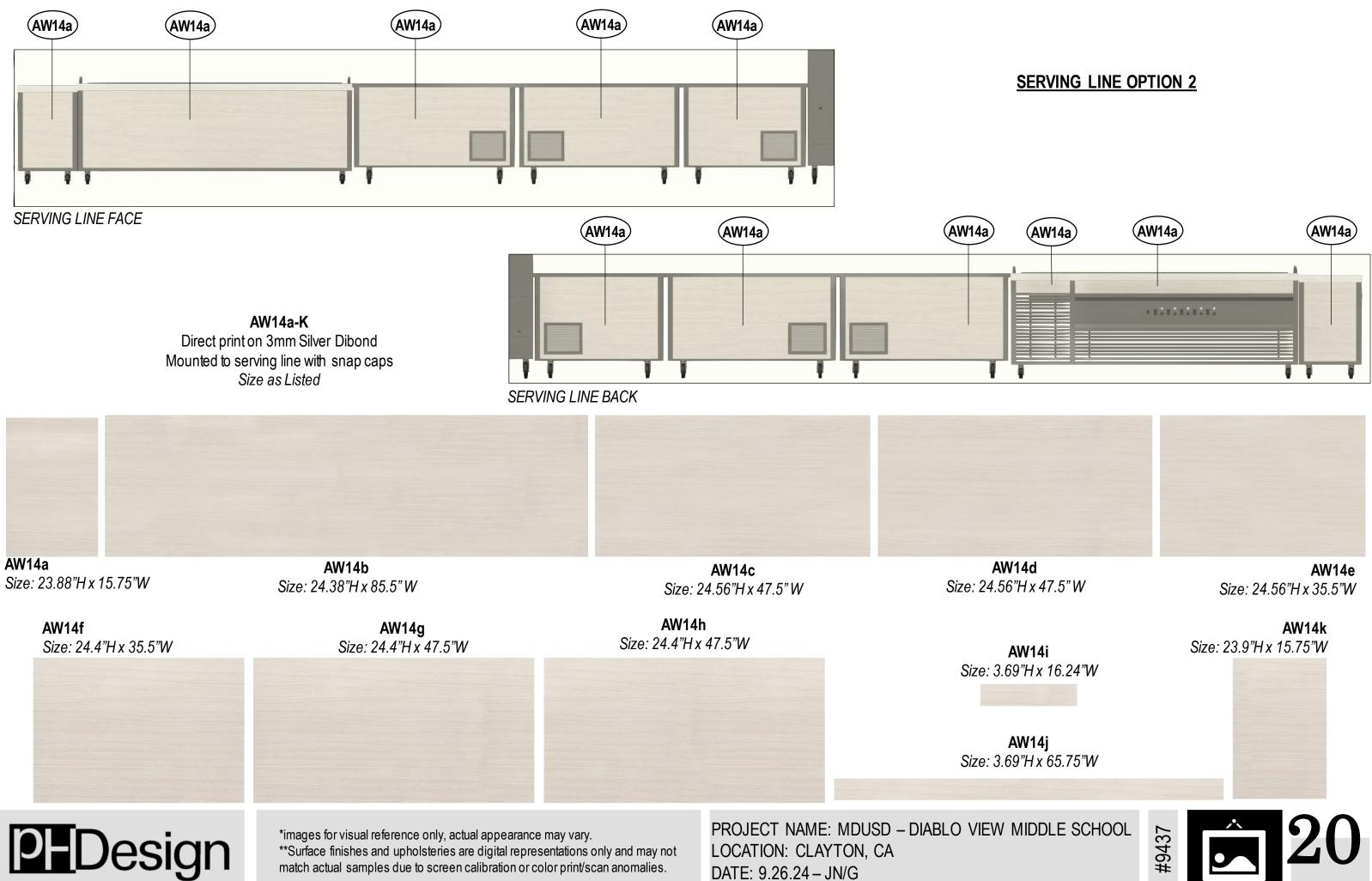
#### **NEW SERVING LINE FINISH OPTIONS**





\*images for visual reference only, actual appearance may vary. \*\*Surface finishes and upholsteries are digital representations only and may not match actual samples due to screen calibration or color print/scan anomalies.





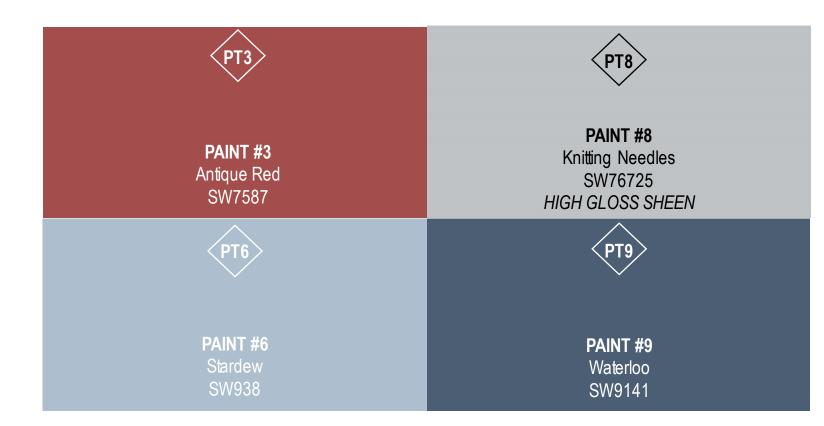
#### **SERVING LINE OPTION 1 - REDNDERING**

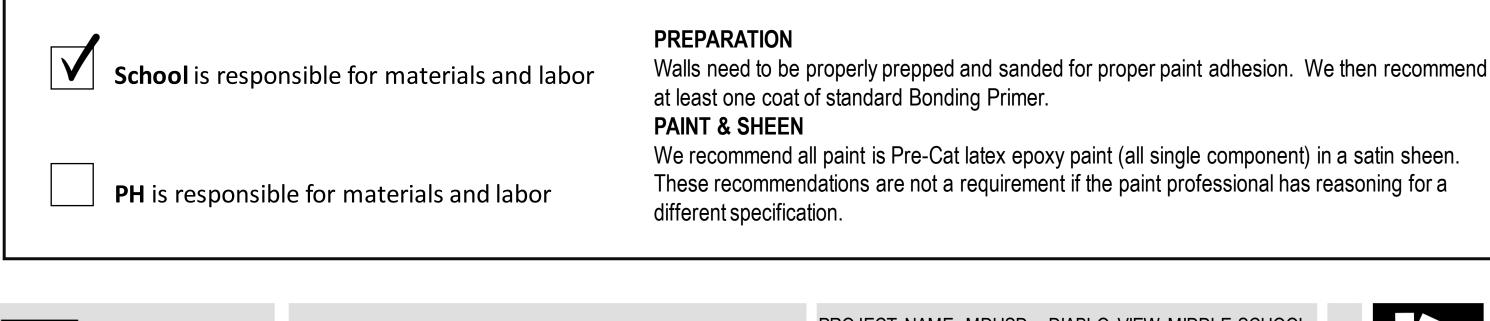




\*images for visual reference only, actual appearance may vary. \*\*Surface finishes and upholsteries are digital representations only and may not match actual samples due to screen calibration or color print/scan anomalies.







Design PH

\*images for visual reference only, actual appearance may vary. \*\*Surface finishes and upholsteries are digital representations only and may not match actual samples due to screen calibration or color print/scan anomalies.







# www.palmerhamilton.com • 800.788.1028

## **PROJECT HISTORY**

### PRELIM DATE: 8.7.24

#### **REVISION 1: 9.11.24**

- REMOVED: AW1 AW2, WF2c-d, AW4, AW5, AW6, PT1-2, PT4-5, & PT7
- EDITED: WF1, WF2a-b, AW3, AW7, AW8, AW9
- ADDED: AW10-AW13 & PT9
- Replaced PT6, Izmir Purple, with Gris Morado
- Placed PT3, Chinese Red, with Antique Red

### **REVISION 2: 9.26.24**

- Updated all purples to be blue in art & Paint (PT6 & PT9)
- AW3 edited to have (2) sleeves instead of (5)
- Flipped serving line to be in correct position
- AW10b updated to be healthy food
- DE3, AW8, & AW13 updated to be health related phrases

J

- Gave 2 serving line options, stainless steel & newly added AW14
  - School to choose one option

#### **FINAL BOOK APPROVAL**

\*Signing below indicates all project furniture quantities, colors, laminates, paint, graphic content & all other design elements have been reviewed and will receive no additional revisions. Any revisions requested beyond final book approval will incur additional charges and extended lead times. \*\*Client indicates an understanding that materials, colors, and artwork in this book are digital representations only and there may be variation in appearance due to screen calibration and/or color print anomalies.

Print Name:	Title:
Signature:	Date:
<b>PH</b> Design	*images for visual reference only, actual appearance may vary. **Surface finishes and upholsteries are digital representations only and may not match actual samples due to screen calibration or color print/scan anomalies.







## **TERMS & CONDITIONS**

#### TRASH REMOVAL

Dumpsters and trash haul away are not part of any provided installation pricing. Any waste, dunnage or packaging materials from delivery and installation will be compacted and neatly left on site. If dumpsters are required, special arrangements will be made with costs included on quote.

#### **NEW or REMODEL PROJECTS**

Palmer Hamilton is NOT responsible for site verifications unless they have entered into a design agreement contract with the customer. Dealer/end-user takes full responsibility of ensuring furniture and décor will fit. Please verify room dimensions prior to ordering. If drawing was scaled, traced or copied, please field verify all room dimensions for accuracy. If field dimensions can not be obtained, late shipments may occur. Do not scale off these plans. If scaled plans are needed, please contact the project manager.

Palmer Hamilton is not responsible for changes, or deletions not reviewed and approved in advanced by Palmer Hamilton.

If half-walls or furnishings are to be clipped-down to floor, the Dealer/End-user is responsible to inform Palmer Hamilton of the locations. Palmer Hamilton is not responsible or liable for any electrical or plumbing that may be in the floors.

Please advise Palmer Hamilton if there is Asbestos in or around the location of the installation.

#### ADA COMPLIANT SEATING

A minimum of 5% but not less than one table shall be placed for wheelchair compliance. Palmer Hamilton is not responsible if the client has requested to provide less than this number in their facility. It is the responsibility of the end user to meet the compliancy standards.

It is also the responsibility of the end user to know their fire code capacity limits.

#### **ELECTRICAL**

Palmer Hamilton will suggest and supply the light fixtures if requested by the customer. Palmer Hamilton installers do not install light fixtures as our installers are not electrical contractors and do not hold local licenses. School is responsible for all wiring and hooking up of the light fixtures. Palmer Hamilton will supply a lighting fixture plan of requested locations for the Schools electrician to use for placement of lighting fixtures

#### WINDOWS

School is responsible for any/all repair of window glass, trim and window caulking if necessary, prior to the installation.

School is responsible for cleaning of windows for window cling installation. If windows are not cleaned prior to installation, Palmer Hamilton will assess an additional charge for cleaning. School is responsible for removing any window treatments that are not staying in new design.

#### WALLS

School is responsible for cleaning walls of any and all hooks, bulletin boards not remaining in design, loose wiring, removable clocks, conduit if not necessary. Repair/Patching of any broken drywall and cracks in CMU, prior to installation. Any newly constructed walls must be primed and painted prior to installation. Any painting that is not supplied by Palmer Hamilton needs to be completed fourteen (14) days prior to our installation to properly cure.

#### CEILING

Palmer Hamilton does not sell or install standard ceiling tiles. Palmer Hamilton will remove or replace tiles if it is part of a décor item only. Our installers will only install any décor that might be attached to the ceiling and not to the tile grid for safety reasons as required.

#### **FLOORING**

Palmer Hamilton may specify a suggested flooring, but takes no liability in regard to floor performance, installation , and/or upkeep.

Any new flooring must be completed fourteen (14) days prior to installation to allow ample curing time of adhesives, and cleaning of flooring must also be completed prior to Palmer Hamilton installers being onsite for installation.

If Nonstandard glides are needed, it is the responsibility of the end-user to inform Palmer Hamilton of the type needed and cost will be added to the quote.

Vinyl Base trim must be completed prior to Palmer Hamilton furniture installation, unless the decision was made during the design phase by the client to have Palmer Hamilton installers install the base trim.

#### EXISTING EQUIPMENT AND FURNITURE

Please remove all equipment and furniture that is not to be in the new design plan prior to Palmer Hamilton's arrival.



Signature \_\_\_\_\_

Date: \_\_\_\_\_



\*images for visual reference only, actual appearance may vary. \*\*Surface finishes and upholsteries are digital representations only and may not match actual samples due to screen calibration or color print/scan anomalies.



